One vision, Two sharp eyes with Our Innovation

MR-6000

Multifunction Unit

Simple but versatile in function



- Sharp measurement ring and Quick mode for Ref measurement
- Air flow control for Tonometry
- Pachy measurement to obtain accurate IOP
- Topo function to detect irregular corneal shape
- Dry eye observation software



One vision, Two sharp eyes with Our Innovation

MR-6000

Multifunction Unit

Simple but versatile in function

Multifunction in one instrument





MR-6000

Multifunction Unit



Speedy Alignment and Mode change



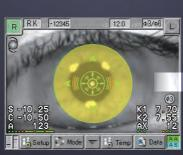
Smooth interchange - no waiting! Efficient progression of examinations



Wide range alignment by image recognition

Auto alignment area is wider than our previous model RC-5000

Area in yellow shows auto-alignment bedetection area



RC-5000 (Previous model)



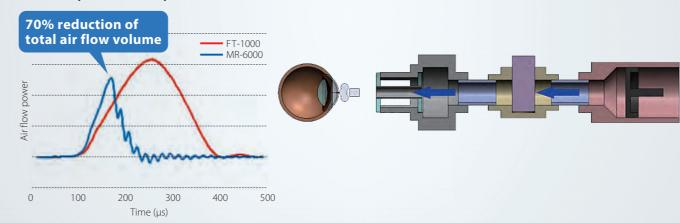
Sharp measurement ring and Quick mode for Ref measurement



Quick Ref measurement display

Air flow control for Tonometry

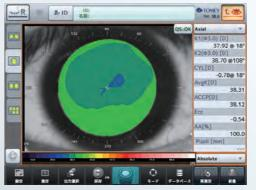
[Air flow pressure comparison between FT-1000 and MR-6000]



Pachy measurement to obtain accurate IOP

Topo function to detect irregular corneal shape

Fourier map is also included



Single map : post LASIK eye



Fourier analyze display

Dry eye observation software

Meibomian glands

Tear meniscus Blinking frequency

Hyperaemia



One vision, Two sharp eyes with Our Innovation

MR-6000

Multifunction Unit





- Multifunction in one instrument
- Speedy Alignment and Mode change
- Wide range alignment by image recognition
- Sharp measurement ring and Quick mode for Ref measurement
- Air flow control for Tonometry
- Pachy measurement to obtain accurate IOP
- Topo function to detect irregular corneal shape
- Dry eye observation software

easurement periormance	
Refractive power measurement	
Spherical refractive power	-30.00 D to $+25.00 D$ ($VD = 12.0 mm$
Cylindrical refractive power	0 D to +/-12.50 D (VD = 12.0 mm)
Astigmatic axis	0° to 180°
Corneal curvature measurement	
Corneal curvature radius	5.00 mm to 13.00 mm
Corneal astigmatic axis	0° to 180°
Intraocular pressure measuremen	t
Measurement range	1 mmHg to 60 mmHg (1 hPa ~ 80 hPa)
Corneal thickness measurement	
Measurement range	300 μm to 800 μm
Corneal shape measurement	
Corneal curvature radius	5.50 mm to 10.00 mm
Corneal astigmatic axis	0° to 180°

Auxiliary functions

Interpupillary distance measurement			
Measurement range	20mm to 85mm		
Corneal diameter and pupil diameter measurement			
Measurement range	1.0mm to 14.0mm		

Main unit

Display type	10.4-inch color TFT-LCD
Dimensions and weight	312 (W) X 491 (D) X 450 (H)mm, Approx. 23.0 kg
Voltage	100 VAC to 240 VAC
Frequency	50/60 Hz
Power consumption	110 VA



Tomey Corporation [Asia-Pacific]

2-11-33 Noritakeshinmachi Nishi-ku, Nagoya, 451-0051, Japan Tel: ++81-52-581-5327

Fax: ++81-52-561-4735 E-mail: intl@tomey.co.jp

For more information, visit our web site

Tomey GmbH [Europe]

Wiesbadener Straße 21 90427 Nürnberg, Germany Tel: +49-911-938-5462-0 Fax: +49-911-938-5462-20 E-Mail: info@tomey.de

http://www.tomey.com